













Language Arts











Umbrella

Uu





Color by letter U

٧	Υ	L	Υ	Υ	L	Y
Υ	U	Н	٧	Н	U	٧
L	U	٧	Н	٧	U	Н
Н	U	L	٧	Υ	U	٧
٧	U	٧	Н	٧	U	L
L	U	٧	L	Υ	U	٧
Н	U	٧	Н	L	U	Υ
Н	Υ	U	U	U	Υ	٧
٧	Υ	٧	Н	Υ	Υ	L

Connect the dots

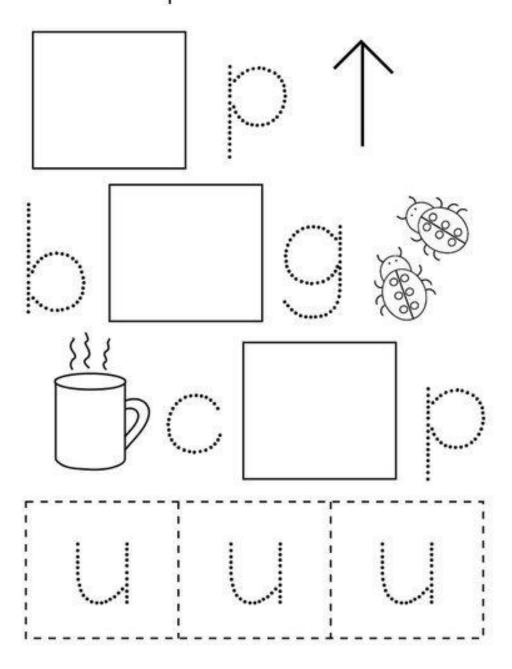
39 ●	•1		18●	• 19	
38 ●	•2		17●	• 20	
37●	•3		16•	• 21	
36●	•4		15 ●	• 22	
35●	● 5		14.	• 23	
34 •	•6		13 _•	• 24	
33 ●	•7		12.	• ₂₅	
32 ●	•8	9 10	11.	26	
	31	• 29	27 28		







Cut and paste the letter u.



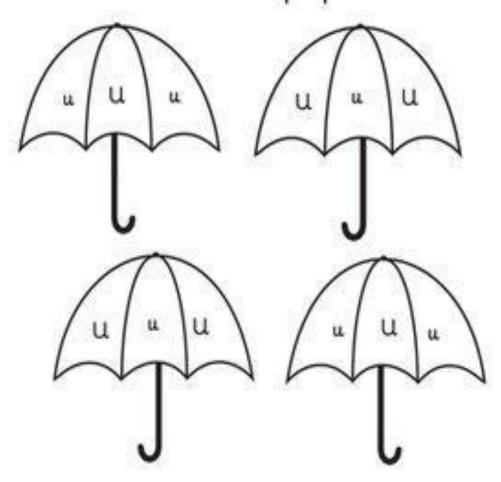








Color each capital U yellow and each lower case u purple.



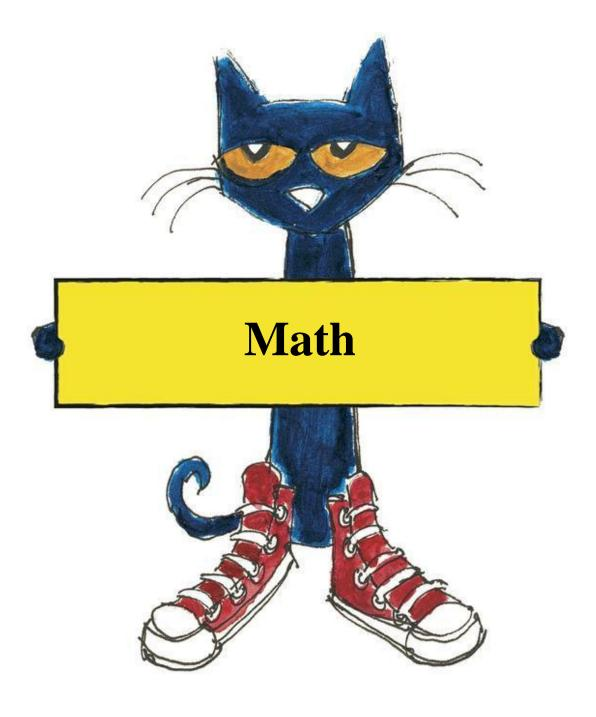
How many umbrellas are there?_____











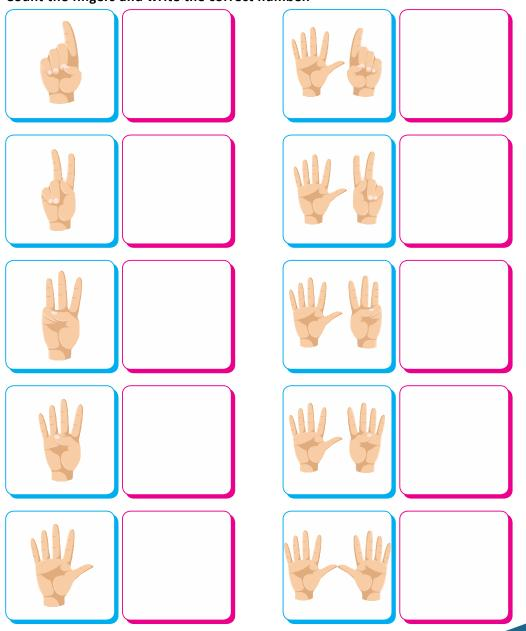








Count the fingers and write the correct number.










Count the number of each shapes and write the answers in the circles given below.












Goodnight Moon and Star Night Sky is such a pretty and fun kids painting activity.

Allow them to explore the night sky by first looking outside the night before they do this activity. First, paint in black an A4 paper (representing the night). Let them cut the moon (circle shape) and 7-star shapes and when the black paint its dried they can glue on it. Ask your child to count the stars and say the color of the stars, moon and night sky, as well as the shape of the moon. We are Looking forward to see pictures with our math art activity.



Goodnight Moon and Stars a starry night scene













Cut out shapes for the night sky art project






















"Germ Search" Activity Sheet

Circle each of the things where germs can live. Color each of the things that help get rid of germs.



Hint: all of the above.





















Online Resources











Language Arts:

- https://www.youtube.com/watch?v=J1ZludcLyi8
- www.ixl.com
- www.starfall.com
- https://www.youtube.com/watch?v=IF59Xs60uRM

Math:

- www.ixl.com
- www.starfall.com
- https://www.youtube.com/watch?v=uGL7xYEVeaY

Science:

• https://www.youtube.com/watch?v=NoxdS4eXy18

<u>Please also check Class Dojo for instructional videos by teachers. Thank you!</u>





